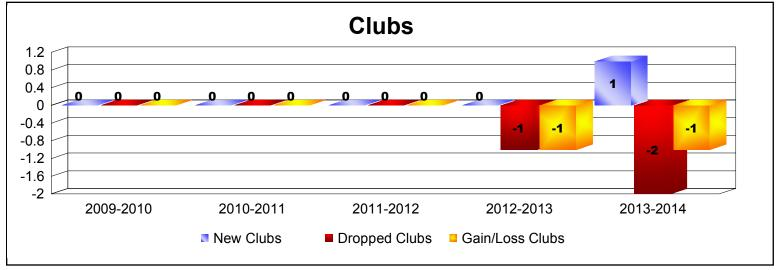
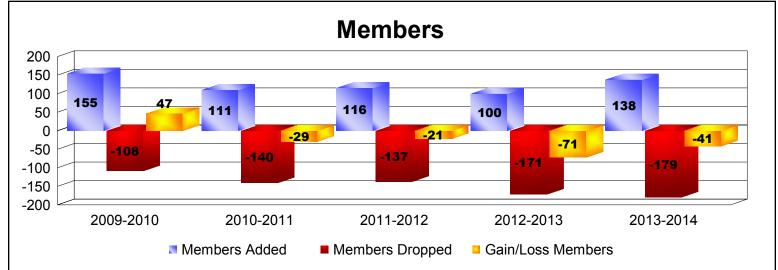
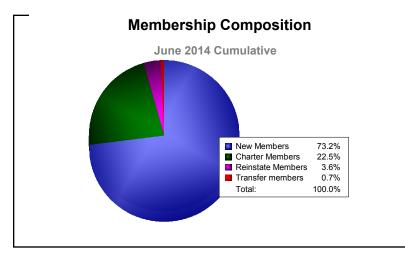
District 22 B

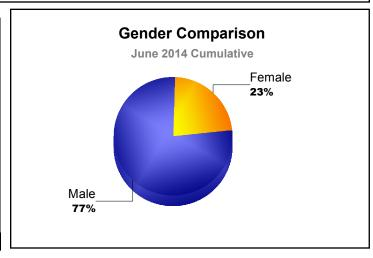
As of June 2014 Cumulative

Year	New Clubs	Dropped Clubs	Gain/ Loss Clubs	New Members	Charter Members	Reinstate Members	Transfer Members	Total Member Added	Total Members Dropped	Gain/ Loss Members
2009-2010	0	0	0	144	0	7	4	155	-108	47
2010-2011	0	0	0	100	0	6	5	111	-140	-29
2011-2012	0	0	0	110	0	3	3	116	-137	-21
2012-2013	0	-1	-1	91	0	6	3	100	-171	-71
2013-2014	1	-2	-1	101	31	5	1	138	-179	-41
Average	0	-1	0	109	6	5	3	124	-147	-23









MBR0065 Page 1 of 1 9/2/2014 12:28:44PM